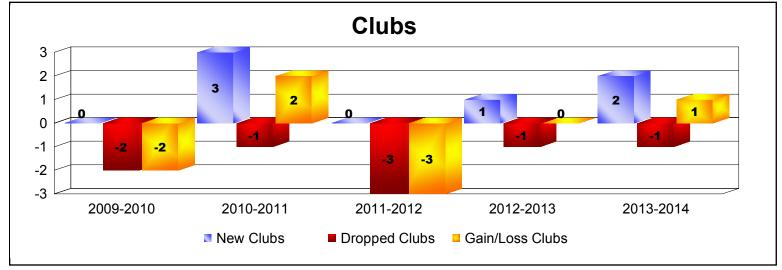
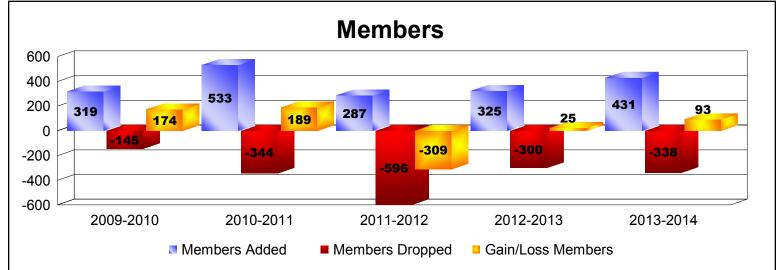
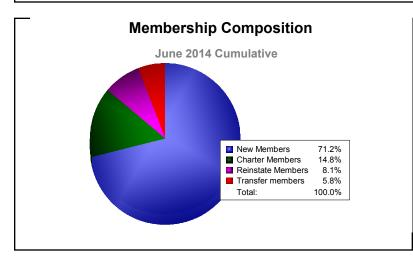
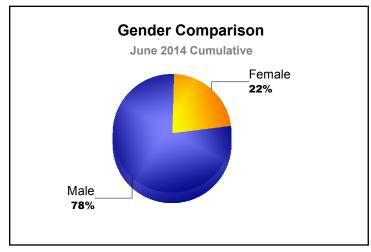
District 300D2 As of June 2014 Cumulative

Year	New Clubs	Dropped Clubs	Gain/ Loss Clubs	New Members	Charter Members	Reinstate Members	Transfer Members	Total Member Added	Total Members Dropped	Gain/ Loss Members
2009-2010	0	-2	-2	283	0	24	12	319	-145	174
2010-2011	3	-1	2	392	97	32	12	533	-344	189
2011-2012	0	-3	-3	240	0	21	26	287	-596	-309
2012-2013	1	-1	0	255	38	19	13	325	-300	25
2013-2014	2	-1	1	307	64	35	25	431	-338	93
Average	1	-2	0	295	40	26	18	379	-345	34









MBR0065 Page 1 of 1 9/2/2014 12:30:10PM